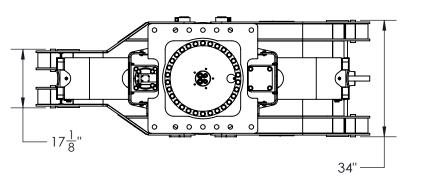
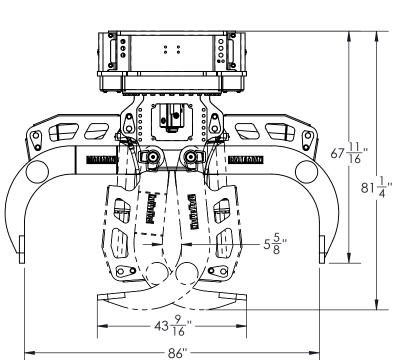




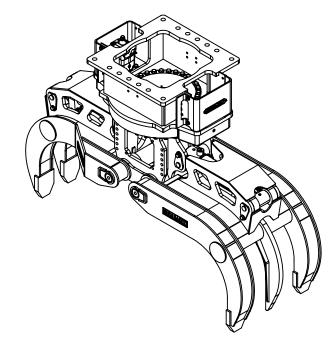
MODEL: BPG300-32WR-086-MR300S 300 SERIES 3/2 WOODRAKE GRAPPLE, BN23422





300 SERIES 3/2 WOODRAKE GRAPPLE			
86"	2184 mm		
6.6 ft ²	0.61 m²		
4"	102 mm		
Included			
5000 psi	345 bar		
3150 lb	1429 kg		
	6.6 ft² 4" Incl 5000 psi		

300S SERIES MANIPULATING ROTATOR				
Rotation	Unlimited			
Lifting capacity	200,000 lb	90718 kg		
Max pressure	3000 psi	207 bar		
Max torque	1278 51 lb-in	14445.2 Nm		
Rotator flow	22 gpm	83 L/min		
Rotation speed	14 rpm			
Weight	1500 lb	680 kg		



555S GRAPPLE SAW OPTION		
Motor size	0.61/1.16 in³	10/19 cc
Required pressure	3500 psi	241 bar
Required flow	30/42 gpm	114/159 Lpm
Saw bar length	35/39 in	889/991 mm
Weight	375 lb	170 kg

650S GRAPPLE SAW OPTION		
Motor size	2.44 in ³	40 cc
Required pressure	3100 psi	214 bar
Required flow	55 gpm	208 Lpm
Saw bar length	39/45 in	991/1143 mm
Weight	584 lb	265 kg

BATEMAN MANUFACTURING 5 WINSTAR ROAD ORO-MEDONTE, ONTARIO LOL 210, CANADA

WWW.BATEMANMANUFACTURING.COM MAIL@BATEMANMANUFACTURING.COM PHONE: (705) 487-5020 FAX: (705) 487-5290

